

# METROPLAN

SMART PLANNING MAKES SMART PLACES.



# SMALL CITIES COUNCIL

September 29, 2021 • 9:00 AM

- Call to Order & Welcome
- Introductions & Announcements
- Summary of Previous Meeting
- 2020 Census Briefing
- 5. Metroplan Update
- Preview of Upcoming Meetings
- Adjourn

### **SCC MEMBERS**

Alexander

Austin

Bauxite

Cammack Village

England

Greenbrier

Guy

Haskell

**HS Village** 

10. Lonoke

11. Mayflower

12. Mount Vernon

13. Shannon Hills

14. Traskwood

15. Vilonia

16. Ward

17. Wooster

18. Wrightsville





- I. Call to Order & Welcome
- 2. Introductions & Announcements
- 3. Summary of Previous Meeting
- 4. 2020 Census Briefing
- 5. Metroplan Update
- 6. Preview of Upcoming Meetings
- 7. Adjourn

# INTRODUCTIONS & ANNOUNCEMENTS

- Projects
- Updates
- Successes
- Challenges



- Call to Order & Welcome
- Introductions & Announcements
- Summary of Previous Meeting
- 2020 Census Briefing
- Metroplan Update
- Preview of Upcoming Meetings
- Adjourn

# SUMMARY OF PREVIOUS **MEETING**

July 28, 202 I



### Small Cities Council Meeting Summary

Wednesday, July 28, 2021 | 9:00 AM Metroplan | Pulaski County Regional Building

City of Greenbrier

City of Austin

City of Mayflower City of Wrightsville

City of Ward

City of Guy

City of Lonoke

Meeting PowerPoint slides are available at <a href="https://metroplan.org/small-cities-council/">https://metroplan.org/small-cities-council/</a>
Meeting recording may be viewed at <a href="https://www.facebook.com/Metroplan/videos/780600239285445">https://www.facebook.com/Metroplan/videos/780600239285445</a>

- Mayor Sammy Hartwick, President
- 2. Mayor Bernie Chamberlain 3. Mayor Charles Gastineau
- 4. Mayor Sam Higdon
- 5. Mayor Randy Holland
- . Mayor Terry Mizer
- Mayor Trae Reed

#### Metroplan Staff:

- 8. Mr. Casey Covington
- 9. Ms. Bernadette Rhodes
- 10. Ms. La'Kesha Stewart
- 11. Mr. Tab Townsell
- CARTS Study Director Community Planner Planner/Public Outreach Executive Director

### I. Call to Order and Welcome

Mayor Hartwick called the meeting to order at 9:00 AM. He welcomed the attendees and asked Ms. Rhodes to proceed with the agenda. Ms. Rhodes asked attendees to share announcements and any recent decisions about spending their American Rescue Plan funding. 2. Introductions and Announcements

All attendees reported their cities have received half of their American Rescue Plan allocation.

Lonoke: Mayor Reed shared that Lonoke had previously completed water, sewer, and LOTIVING: Prayor recent shared unat Europe had previously completed mater, server, and broadband upgrades, and that the city did not have any lost revenue due to Covid. The city is

Ward: Mayor Gastineau stated that its Parks and Recreation department lost a \$4,000 in revenue due to Covid. The City of Ward is planning to install radio p with AMR (Automatic Meter Read) technology to allow drive-by water meter r

For those cities still considering options for spending their ARP funds, Ms. Rhode funds could also be spent on residents or businesses that were adversely impacte pandemic, and on premium pay for workers who had to report to work in-person throughout the pandemic, such as first responders, healthcare workers, and city p She reminded attendees to take advantage of the Arkansas Municipal League's guid

Austin: Mayor Chamberlain is using ARP funding on sewer upgrades, removing pum Austri, Playor Chainberham is using MAC funding on sewer upgrades, removing purant and performing smoke tests to determine where water is infiltrating the system.

Wrightsville: Mayor Mizer shared that the City is receiving \$270,000 worth of street through the Street Aid program, including Gannavax Rd (which runs parallel to the r Zip Ln, and others. He met with the project manager and is waiting for work to begin

Northwest Arkansas Study Tour Report: Mayor Reed shared his takeaways from the s tour along the Razorback Greenway. led by Lane Shift and paid for by Metroplan for th benefit of the Central Arkansas Regional Greenways steering committee members. The included the Railyard pump track in Rogers and the bicycling culture that has developed NWA region over the last 2-3 decades. The Razorback Greenway accommodates all mc bicycles, pedestrians, scooters, and others, Mayor Reed's major takeaways were:

- The importance of wayfinding, including the use of colors, signage, and textures. At street crossings, the street names were embedded in the concrete.
- The Razorback Greenway made creative connections through alleyways, behind building adding new pavement and planters to made the space more welcoming. aduling new parentiests and planters to summe the space through education and promotion to increase b
- in for the greenway.

  Greenways address the 4 pillars of health: physical, social, emotional, and spiritual. Don't forget about the element of fun.

Mr. Townsell added that the Executive Committee will be exploring the idea of funding individual counties/municipalities to go take local elected officials, commissioners, and stakeholders on their own study tours in NWA. Metroplan's unspent travel budget could be statemorers on their own study tons in 1977a. Field Opining an impenit that a budget count of used to fund the tours. Tour cost is \$10,600 for 12 participants, plus the cost of meals and

# CENSUS 2020

SMALL CITIES IN CENTRAL ARKANSAS

### **OVERVIEW**

- The region's small cities grew faster than the regional average
- Growth slowed in the past decade, still faster on average
- Major variations among cities
- We selected twelve cities for this analysis

### Growth Trends 1990-2020





# MANY CITIES

- Average population size: 3,400
- Largest: Ward (6,052)
- Smallest: Guy (752)
- Specific data and generalizations
- Most are gaining population not all



### POPULATION CHANGE

- Most small cities in Central AR are adapting to the challenges of rapid growth
- A few (mainly Wrightsville, Haskell, and Alexander) have sizeable institutional populations which can go up or down with little outward evidence
- Population change isn't identical to housing change

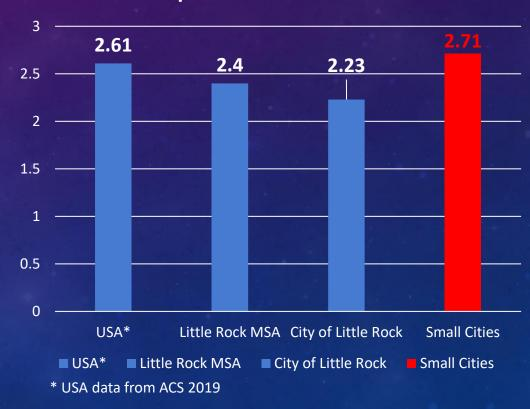
### Total Population Change 2010-2020



# PERSONS PER HOUSEHOLD

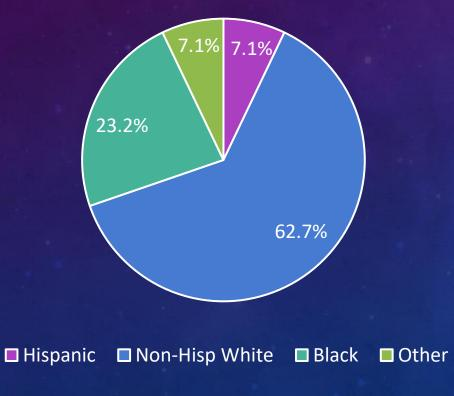
- Slight change can affect population disproportionately
- Rural areas generally have larger household sizes
- Local small cities have larger households than
   U.S. and regional average

### Persons per Household 2020

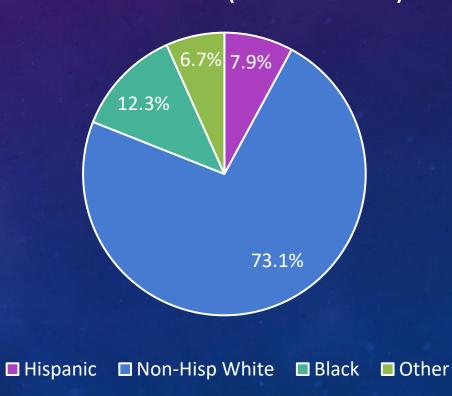


# RACIAL / ETHNIC BREAKDOWN 2020

### Little Rock MSA

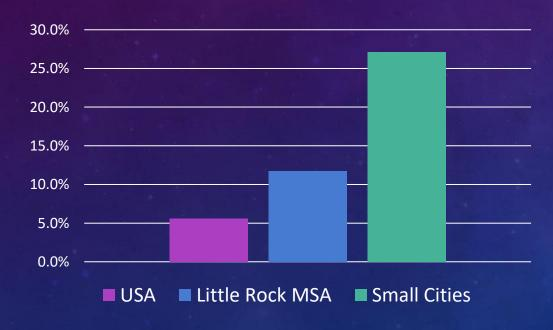


### Small Cities (Central AR)

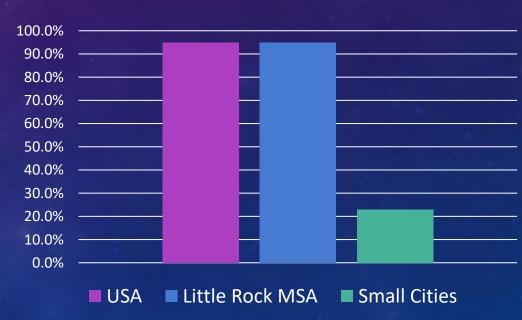


# RACIAL CHANGE

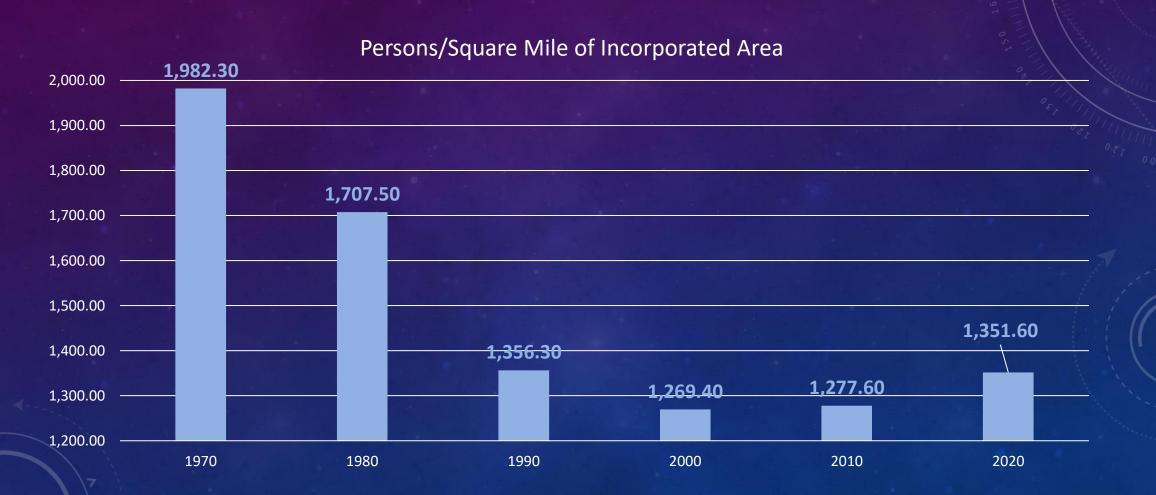
# Change in Black Population 2010-2020



# Change in Hispanic Population 2010-2020



# REGIONAL\* POPULATION DENSITY 1970-2020

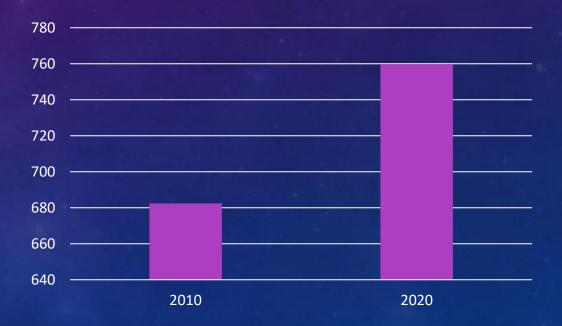


<sup>\*</sup> CARTS Area pre-2012

# SMALL CITIES DENSITY

- Regional density rose 5.8 percent 2010-2020
- Small cities density rose 11.3 percent 2010-2020

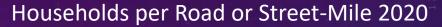
# Persons/Square Mile 2010-2020

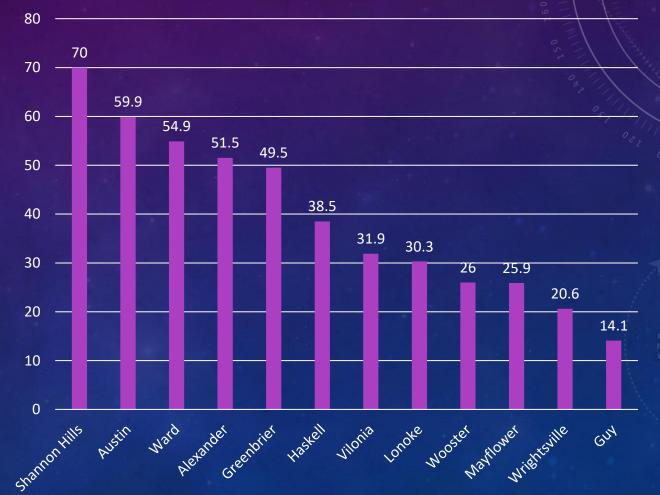


# A HELPFUL METRIC

A raw measure to help with service delivery costs

Higher values correlate with stronger fiscal positions





# FURTHER QUESTIONS

- 1. Ask me jlupton@metroplan.org
- 2. Metroplan website www.metroplan.org
- 3. UALR State Data Center Google it



- Call to Order & Welcome
- 2. Introductions & Announcements
- 3. Summary of Previous Meeting
- 4. 2020 Census Briefing
- 5. Metroplan Update
- 6. Preview of Upcoming Meetings
- 7. Adjourn

### METROPLAN UPDATE

- Redistricting Reminders
- NWA Study Tours
- Multi-Modal Guidelines
- Model UDO Update



- I. Call to Order & Welcome
- 2. Introductions & Announcements
- 3. Summary of Previous Meeting
- 4. 2020 Census Briefing
- 5. Metroplan Update
- 6. Preview of Upcoming Meetings
- 7. Adjourn

### REDISTRICTING

## Maps out for review:

- Alexander
- Guy
- Lonoke
- Wrightsville



- I. Call to Order & Welcome
- 2. Introductions & Announcements
- 3. Summary of Previous Meeting
- 4. 2020 Census Briefing
- 5. Metroplan Update
- 6. Preview of Upcoming Meetings
- 7. Adjourn

### **NWA STUDY TOUR**

- 2-day tours, flexible scheduling, up to 12 participants
- City's cost share: \$471 + 1-night hotel stay
- City staff & officials, Chamber of Commerce, community developers, real estate developers, school administrators, civil engineers, anyone interested in understanding how to execute and implement bike infrastructure and related culture.



# TOWN MAIN STREET

# SAFETY + ACCESSIBILITY

As the center of activity for many small communities, Town Main Street corridors experience relatively high volumes of vehicular traffic, comprised of both through trips and local trips. Because the destinations found along Town Main Street corridors are attractive to all age groups, design features should encourage low vehicle speeds, including the use of travel lanes no wider than 11', on-street parking, curb extensions, crossing islands, and tree canopies. At complex or simply busy interections, treatments should provide clear priority and sight lines for people who are walking, riding bicycles, accessing transit or using other micromobility modes.

### PICKUP AND DROPOFF ZONES

Accessible parking and loading spaces should be designated near key destinations. Loading zones should be located every block where on-street parking is present. Loading zones



# MULTIMODAL INFRASTRUCTURE GUIDELINES

This Guide establishes a new approach to street design that prioritizes all users, accommodates all modes, and provides the opportunity for implementing agencies to apply design decisions with consistency, providing predictability in costs and more uniformity in function and style across the region.

- Training at Oct. 27 Board Meeting
- Potential application to MasterStreet Plan



- Call to Order & Welcome
- 2. Introductions & Announcements
- 3. Summary of Previous Meeting
- 4. 2020 Census Briefing
- 5. Metroplan Update
- 6. Preview of Upcoming Meetings
- 7. Adjourn

### MODEL UDO UPDATE

- Article 5 (Subdivision) included in draft
- Review meeting following this meeting (stay on same Zoom)



- I. Call to Order & Welcome
- 2. Introductions & Announcements
- 3. Summary of Previous Meeting
- 4. 2020 Census Briefing
- 5. Metroplan Update
- 6. Preview of Upcoming Meetings
- 7. Adjourn

# NEXT SCC MEETING: WED, NOV 17, 2021 @ 9AM

# MONTHLY MODEL UDO WORKSHOPS

- 9:00 am before every Board meeting (even months) – Wed, Oct. 27
- 10:00 am following every SCC meeting (odd months) – Wed, Nov. 17
- Individually with cities/planning commissions
- Mayor, city council, planning commission, key personnel



- Call to Order & Welcome
- 2. Introductions & Announcements
- 3. Summary of Previous Meeting
- 4. 2020 Census Briefing
- 5. Metroplan Update
- 6. Preview of Upcoming MeetingsShareworthy
- 7. Adjourn



### SHARE-WORTHY

'Safe System' infrastructure approach could cut traffic deaths

www.smartcitiesdive.com/news/safe-system-infrastructure-approach-could-cut-traffic-deaths-experts-say/600235/

Systematic Safety: The Principles Behind Vision Zero

https://www.youtube.com/watch?v=5aNtsWvNYKE



- Call to Order & Welcome
- 2. Introductions & Announcements
- 3. Summary of Previous Meeting
- 4. 2020 Census Briefing
- 5. Metroplan Update
- 6. Preview of Upcoming Meetings
- 7. Adjourn

### THANK YOU!

### **Contacts:**

Mayor Sammy Hartwick, President City of Greenbrier 501-679-2422 gbmayor@cityofgreenbrierar.com

Mayor Mike Kemp, Vice President City of Shannon Hills 501-455-2003 shannonhillsmayor@aristotle.net Bernadette Rhodes
Metroplan
501-372-3300 (office)
501-553-7295 (cell)
brhodes@metroplan.org